

Flex Control Cable

Specializing in designing, manufacturing cables and providing customized services for our customers



Liyy Control Cable/ Data Cable

















Application:

This cable can be used for signal transmission betweenelectronic devices, in computer systems or process control units.

Cable Standards:

DIN VDE 0812

Flame Retardant according to: IEC 60332-1

Product Description:

Conductor	Bare copper strands with reference to VDE 0812
Insulation	PVC, TI2 acc. to EN 50363-3, VDE 0207-363-3
Colour code	With reference to DIN 47100
Sheath material	PVC, TM2 acc. to EN 50363-4-1, VDE 0207-363-4-1
Sheath colour	Grey (RAL 7032)

Characteristics:

Peak operating voltage	< 0.25 mm^2 = max. 350 V ≥ 0.25 mm^2 = max. 500 V
Testing voltage	core/core 1500 V
Min. bending radius	
fixed laying:	5 x d
flexible application:	10 x d
Temperature range	
fixed laying:	-30/+70 °C
flexible application:	-5/+70 °C
Fire performance	flame retardant and self-extinguishing acc. to IEC 60332-1-2, VDE 0482-332-1-2

Core Identification:

Core 1:	White	Core 9	Black	Core 17	White/Grey	
Core 2:	Brown	Core 10	Violet	Core 18	Grey/Brown	
Core 3:	Green	Core 11	Grey/Pink	Core 19	White/Pink	
Core 4:	Yellow	Core 12	Red/Blue	Core 20	Pink/Brown	
Core 5:	Grey	Core 13	White/Green	Core 21	White/Blue	
Core 6:	Pink	Core 14	Brown/Green	Core 22	Brown/Blue	
Core 7:	Blue	Core 15	White/Yellow	Core 23	White/Red	
Core 8:	Red	Core 16	Yellow/Brown	Core 24	Brown/Red	





Zion Code	No. Of Cores	Cross Section	Outer-ø ± 5% mm	Copper Figure kg/km	Cable Weigh ≈ kg/km
LiYY0214	2	0.14	3.1	2.7	13.0
LiYY0314	3	0.14	3.3	4.0	15.0
LiYY0414	4	0.14	3.5	5.4	17.0
LiYY0514	5	0.14	3.8	6.7	21.0
LiYY0614	6	0.14	4.1	8.1	25.0
LiYY0714	7	0.14	4.1	9.4	25.0
LiYY0814	8	0.14	4.7	10.8	33.0
LiYY1014	10	0.14	5.1	13.4	34.0
LiYY1214	12	0.14	5.3	16.1	39.0
LiYY1414	14	0.14	5.5	18.8	44.0
LiYY1614	16	0.14	6.0	21.5	53.0
LiYY1814	18	0.14	6.3	24.2	59.0
LiYY2014	20	0.14	6.6	26.9	65.0
LiYY2114	21	0.14	6.9	28.2	69.0
LiYY2414	24	0.14	7.3	32.3	73.0
LiYY0325	3	0.25	3.6	7.2	20.0
LiYY0425	4	0.25	3.9	9.6	24.0
LiYY0525	5	0.25	4.2	12.0	29.0
LiYY0625	6	0.25	4.6	14.4	34.0
LiYY0725	7	0.25	4.6	16.8	35.0
LiYY0825	8	0.25	5.2	19.2	45.0
LiYY0925	9	0.25	5.6	21.6	51.0
LiYY1025	10	0.25	5.9	24.0	51.0
LiYY1225	12	0.25	6.1	28.8	58.0
LiYY1425	14	0.25	6.4	33.6	66.0
LiYY1625	16	0.25	6.7	38.4	74.0
LiYY1825	18	0.25	7.1	43.2	83.0
LiYY2025	20	0.25	7.6	48.0	95.0
LiYY2125	21	0.25	7.9	50.4	100.0
LiYY2425	24	0.25	8.4	57.6	108.0
130,000		0.24	4.0		22.0
Liyy0234	2	0.34	4.0	6.5	23.0
Liyy0334	3	0.34	4.2	9.8	27.0
Liyy0434	4	0.34	4.6	13.1	33.0
Liyy0534	5	0.34	5.0	16.3	41.0
Liyy0634	6	0.34	5.5	19.6	49.0
Liyy0734	7	0.34	5.5	22.8	51.0
Liyy0834	8	0.34	6.5	26.1	67.0
Liyy1034	10	0.34	7.1	32.6	72.0
Liyy1234	12	0.34	7.3	39.2	83.0
Liyy1434	14	0.34	7.9	45.7	98.0
Liyy1634	16	0.34	8.3	52.2	111.0
Liyy034	18	0.34	8.8	58.8	124.0
LiYY2034	20	0.34	9.2	65.3 68.5	137.0 153.0
LiYY2134					





Zion Code	No. Of Cores	Cross Section	Outer-ø ± 5% mm	Copper Figure kg/km	Cable Weight ≈ kg/km
LiYY0250	2	0.50	4.3	9.6	27.0
LiYY0350	3	0.50	4.5	14.4	33.0
LiYY0450	4	0.50	4.9	19.2	40.0
LiYY0550	5	0.50	5.4	24.0	50.0
LiYY0650	6	0.50	6.1	28.8	62.0
LiYY0750	7	0.50	6.1	33.6	65.0
LiYY0850	8	0.50	7.1	38.4	83.0
LiYY1050	10	0.50	7.9	48.0	92.0
LiYY1250	12	0.50	8.1	57.6	106.0
LiYY1450	14	0.50	8.5	67.2	120.0
LiYY1650	16	0.50	9.0	76.8	137.0
LiYY1850	18	0.50	9.5	86.4	152.0
LiYY2050	20	0.50	10.4	96.0	178.0
LiYY2150	21	0.50	10.9	100.8	189.0
LiYY2450	24	0.50	11.5	115.2	203.0
LiYY0275	2	0.75	4.9	14.4	37.0
LiYY0375	3	0.75	5.2	21.6	45.0
LiYY0475	4	0.75	5.9	28.8	58.0
LiYY0575	5	0.75	6.4	36.0	71.0
LiYY0675	6	0.75	7.0	43.2	84.0
LiYY0775	7	0.75	7.0	50.4	89.0
LiYY0875	8	0.75	8.3	57.6	116.0
LiYY1075	10	0.75	9.1	72.0	127.0
LiYY1275	12	0.75	9.4	86.4	146.0
LiYY1475	14	0.75	10.3	100.8	175.0
LiYY1675	16	0.75	10.8	115.2	198.0
LiYY1875	18	0.75	11.4	129.6	221.0
LiYY2175	21	0.75	12.5	151.2	260.0
LiYY2475	24	0.75	13.3	172.8	280.0
Liyy02100	2	1.00	5.1	19.2	43.0
LiYY03100	3	1.00	5.4	28.8	54.0
LiYY04100	4	1.00	6.1	38.4	70.0
LiYY05100	5	1.00	6.7	48.0	87.0
LiYY06100	6	1.00	7.3	57.6	103.0
LiYY07100	7	1.00	7.3	67.2	110.0
Liyy02150	2	1.50	5.6	28.8	54.0
LiYY03150	3	1.50	6.1	43.2	70.0
LiYY04150	4	1.50	6.7	57.6	87.0
LiYY05150	5	1.50	7.7	72.0	115.0
LiYY06150	6	1.50	8.4	86.4	136.0
LiYY07150	7	1.50	8.4	100.8	146.0

ZJ @ N



LiYCY Control Cable/ Data Cable

















LIYCY cable can be used for signal transmission between electronic devices, in computer systems or process control units with increased electromagnetic compatibility requirements.

Cable Standards:

VDE 0482-332-1-2, EN 60811-2-

Fire Retardant according to: IEC 60332-1

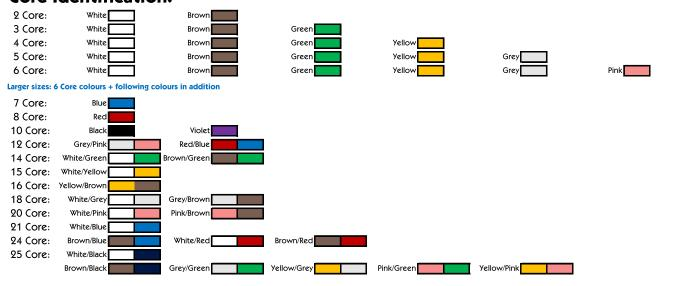
Product Description:

Conductor	Bare copper strands with reference to VDE 0812
Insulation	PVC, TI2 acc. to EN 50363-3, VDE 0207-363-3
Colour code	With reference to DIN 47100
Stranding	In layers
Wrapping	PETP foil
Screen	Tinned copper braiding
Sheath material	PVC, TM2 acc. to EN 50363-4-1, VDE 0207-363-4-1
Sheath colour	Grey (RAL 7032)

Characteristics:

Peak operating vol	tage < 0.25 mm ² = max. 350 V
Testing voltage	core/core 1500 Vcore/screen 1200 V
Min. bending	
fixed laying:	5 x d
flexible	10 x d
Temperature range	
fixed laying:	-30/+70 °C
flexible	-5/+70 °C
Fire performance	flame retardant and self-extinguishing acc. to IEC 60332-1-2, VDE 0482-332-1-2

Core Identification:







Zion Code	No. Of Cores	Cross Section	Outer-ø ± 5% mm	Copper Figure kg/km	Cable Weight ≈ kg/km
3150214	2	0.14	3.6	12.6	18.0
3150314	3	0.14	3.8	14.1	21.0
3150414	4	0.14	4.0	15.9	24.0
3150514	5	0.14	4.3	19.5	29.0
3150614	6	0.14	4.6	22.0	33.0
3150714	7	0.14	4.6	24.0	33.0
3150814	8	0.14	5.4	26.0	44.0
3151014	10	0.14	5.8	29.0	47.0
3151214	12	0.14	6.2	32.0	55.0
3151414	14	0.14	6.4	35.0	61.0
3151614	16	0.14	6.7	49.0	69.0
3151814	18	0.14	7.0	54.0	75.0
3152014	20	0.14	7.3	58.0	82.0
3152114	21	0.14	7.6	60.0	87.0
3152414	24	0.14	8.0	74.0	92.0
3150125	1	0.25	2.7	8.0	13.0
3150225	2	0.25	3.9	15.0	23.0
3150325	3	0.25	4.1	18.0	26.0
3150425	4	0.25	4.4	22.0	31.0
3150525	5	0.25	4.9	25.0	38.0
3150625	6	0.25	5.3	30.0	45.0
3150725	7	0.25	5.3	32.0	46.0
3150825	8	0.25	6.1	35.0	59.0
3150925	9	0.25	6.5	39.0	67.0
3151025	10	0.25	6.6	42.0	65.0
3151225	12	0.25	6.8	50.0	73.0
3151425	14	0.25	7.1	64.0	81.0
3151525	15	0.25	7.4	68.0	90.0
3151625	16	0.25	7.4	71.0	91.0
3151825	18	0.25	7.8	80.0	102.0
3152025	20	0.25	8.5	96.0	117.0
3152125	21	0.25	8.8	10.5	125.0
3152425	24	0.25	9.3	11.5	133.0
3150234	2	0.34	4.5	17.0	29.0
3150334	3	0.34	4.9	21.0	35.0
3150434	4	0.34	5.3	25.0	43.0
3150534	5	0.34	5.7	30.0	52.0
3150634	6	0.34	6.4	37.0	64.0
3150734	7	0.34	6.4	42.0	65.0
3150834	8	0.34	7.2	45.0	81.0
3151034	10	0.34	7.2	63.0	89.0
3151034	12	0.34	8.0	70.0	100.0
3151434	14	0.34	8.8	78.0	121.0
3151634	16	0.34	9.2	87.0	134.0
3151834	18	0.34	9.2	108.0	150.0
3152034	20	0.34	10.1	124.0	163.0
3152034	20	0.34	10.1	124.0	185.0
3152434	24	0.34	11.3	140.0	200.0



3150150 1 0.50 3.2 13.3 19.0 3150250 2 0.50 5.0 23.5 36.0 3150350 3 0.50 5.2 28.4 42.0 3150450 4 0.50 5.6 35.1 51.0 3150550 5 0.50 6.3 41.6 64.0 3150650 6 0.50 6.8 48.3 75.0 3150750 7 0.50 6.8 53.1 78.0 3150850 8 0.50 7.8 62.0 99.0
3150350 3 0.50 5.2 28.4 42.0 3150450 4 0.50 5.6 35.1 51.0 3150550 5 0.50 6.3 41.6 64.0 3150650 6 0.50 6.8 48.3 75.0 3150750 7 0.50 6.8 53.1 78.0 3150850 8 0.50 7.8 62.0 99.0
3150450 4 0.50 5.6 35.1 51.0 3150550 5 0.50 6.3 41.6 64.0 3150650 6 0.50 6.8 48.3 75.0 3150750 7 0.50 6.8 53.1 78.0 3150850 8 0.50 7.8 62.0 99.0
3150550 5 0.50 6.3 41.6 64.0 3150650 6 0.50 6.8 48.3 75.0 3150750 7 0.50 6.8 53.1 78.0 3150850 8 0.50 7.8 62.0 99.0
3150650 6 0.50 6.8 48.3 75.0 3150750 7 0.50 6.8 53.1 78.0 3150850 8 0.50 7.8 62.0 99.0
3150750 7 0.50 6.8 53.1 78.0 3150850 8 0.50 7.8 62.0 99.0
3150850 8 0.50 7.8 62.0 99.0
0.000
3151050 10 0.50 8.8 74.5 115.0
3151250 12 0.50 9.0 84.2 128.0
3151450 14 0.50 9.4 93.5 143.0
3151650 16 0.50 9.9 105.9 162.0
3151850 18 0.50 10.6 133.9 191.0
3152050 20 0.50 11.1 143.8 208.0
3152150 21 0.50 11.6 154.9 224.0
3152450 24 0.50 12.6 169.7 248.0
3150175 1 0.75 3.5 15.7 22.0
3150275 2 0.75 5.6 30.3 45.0
3150375 3 0.75 6.1 37.6 56.0
3150475 4 0.75 6.6 46.5 68.0
3150575 5 0.75 7.1 55.7 83.0
3150675 6 0.75 7.7 66.8 99.0
3150775 7 0.75 7.7 74.0 103.0
3150875 8 0.75 9.2 83.8 136.0
3151075 10 0.75 10.0 10.1 150.0
3151275 12 0.75 10.5 133.9 183.0
3151475 14 0.75 11.0 148.5 203.0
3151675 16 0.75 11.5 169.2 231.0
3151875 18 0.75 12.4 184.0 264.0
3152175 21 0.75 13.6 211.0 307.0
3152475 24 0.75 14.4 239.1 333.0
3150180 1 1.00 3.6 18.2 25.0
3150280 2 1.00 5.8 35.2 50.0
3150380 3 1.00 6.3 46.4 64.0
3150480 4 1.00 6.8 57.9 79.0
3150580 5 1.00 7.4 69.6 96.0
3150680 6 1.00 8.0 81.3 113.0
3150780 7 1.00 8.0 90.9 120.0
3150185 1 1.50 3.8 24.7 31.0
3150285 2 1.50 6.5 46.5 68.0
3150385 3 1.50 6.8 62.7 79.0
3150485 4 1.50 7.4 79.2 98.0
3150585 5 1.50 8.6 95.8 131.0
3150685 6 1.50 9.3 112.7 155.0
3150785 7 1.50 9.3 127.1 164.0





Liyy TP Control Cable / Data Cable



Application:

To be installed in dry and humid rooms and used as a termination and connection cable in the control, measuring and signal technology.

Cable Standards:

DIN VDE 0812

Flame Retardant according to: IEC/EN 60332-1-2

Product Description:

Conductor	Bare copper strands with reference to VDE 0812
Insulation	PVC, TI2 acc. to EN 50363-3, VDE 0207-363-3
Colour code	With reference to DIN 47100
Stranding	Cores twisted to pairs, pairs twisted in layers
Wrapping	PETP foil
Sheath material	PVC, TM2 acc. to EN 50363-4-1, VDE 0207-363-4-1
Sheath colour	Grey (RAL 7032)

Characteristics:

Peak operating voltage	$< 0.25 \text{ mm}^2 = \text{max. } 350 \text{ V}$
reak operating voltage	$\geq 0.25 \text{ mm}^2 = \text{max. } 500 \text{ V}$
Testing voltage	core/core 1500 V
Min. bending radius	
fixed laying:	5 x d
flexible application:	10 x d
Temperature range	
fixed laying:	-30/+70 °C
flexible application:	-5/+70 °C
Fire performance	flame retardant and self-extinguishing acc. to IEC 60332-1-2, VDE 0482-332-1-2

Core Identification:

Pair 1: White Brown Pair 2: Green Yellow Pair 3: Grey Pink Pair 4: Blue Red Pair 5: Black Pair 6: Grey/Pink Red/Blue Pair 7: White/Green Brown/Green
Pair 3: Grey Pink Pair 4: Blue Red Pair 5: Black Violet Pair 6: Grey/Pink Red/Blue
Pair 4: Blue Red Pair 5: Black Pair 6: Grey/Pink Red/Blue
Pair 5: Black Pair 6: Grey/Pink Red/Blue
Pair 6: Grey/Pink Red/Blue
, ,
Pair 7: White/Green Brown/Green
Pair 8: White/Yellow Yellow/Brown
Pair 9: White/Grey Grey/Brown
Pair 10: White/Pink Pink/Brown






Zion Code	No. Of Cores	Cross Section	Outer-ø ± 5% mm	Copper Figure kg/km	Cable Weigh ≈ kg/km
LiYYTP0314	3 x 2	0.14	4.9	8.1	27.0
LiYYTPO414	4 x 2	0.14	5.5	10.8	34.0
LiYYTP0514	5 x 2	0.14	6.2	13.4	43.0
LiYYTP0614	6 x 2	0.14	6.4	16.1	50.0
LiYYTP0814	8 x 2	0.14	7.0	21.5	59.0
LiYYTP1014	10 x 2	0.14	7.7	26.9	71.0
LiYYTP1214	12 x 2	0.14	8.9	32.3	87.0
LiYYTP1414	14 x 2	0.14	9.4	37.6	98.0
LiYYTP1614	16 x 2	0.14	9.7	43.0	110.0
LiyyTP0225	2 x 2	0.25	4.9	9.6	27.0
LiYYTP0325	3 x 2	0.25	5.4	14.4	36.0
LiYYTP0425	4 x 2	0.25	6.4	19.2	50.0
LiYYTP0525	5 x 2	0.25	6.9	24.0	57.0
LiYYTP0625	6 x 2	0.25	7.1	28.8	65.0
LiYYTP0725	7 x 2	0.25	7.3	33.6	71.0
LiyyTP0825	8 x 2	0.25	7.8	38.4	80.0
LiYYTP1025	10 x 2	0.25	9.0	48.0	108.0
LiYYTP1225	12 x 2	0.25	9.9	57.6	121.0
LiYYTP1425	14 x 2	0.25	10.5	67.2	134.0
LiYYTP1625	16 x 2	0.25	10.9	76.8	152.0
LiYYTP0234	2 x 2	0.34	5.8	13.1	37.0
LiYYTP0334	3 x 2	0.34	6.6	19.6	53.0
LiYYTP0434	4 x 2	0.34	7.6	26.1	70.0
LiYYTP0534	5 x 2	0.34	8.7	32.6	92.0
LiYYTP0634	6 x 2	0.34	8.9	39.2	104.0
LiyyTP0734	7 x 2	0.34	9.2	45.7	105.0
LiYYTP0834	8 x 2	0.34	9.8	52.2	118.0
LiYYTP1034	10 x 2	0.34	10.8	65.3	142.0
LiYYTP1234	12 x 2	0.34	12.4	78.3	178.0
LiYYTP1434	14 x 2	0.34	13.1	91.4	201.0
LiyyTP0250	2 x 2	0.50	6.4	19.2	47.0
LiyyTP0350	3 x 2	0.50	7.1	28.8	64.0
LiYYTP0450	4 x 2	0.50	8.6	38.4	87.0
LiyyTP0550	5 x 2	0.50	9.4	48.0	105.0
LiYYTP0650	6 x 2	0.50	9.6	57.6	120.0
LiYYTP0750	7 x 2	0.50	9.9	67.2	128.0
LiYYTP0850	8 x 2	0.50	10.6	76.8	146.0
LiYYTP1050	10 x 2	0.50	11.8	96.0	174.0
LiyyTP1250	12 x 2	0.50	13.4	115.2	216.0
LiYYTP1450	14 x 2	0.50	14.6	134,4	259.0
LiYYTP0275	2 x 2	0.75	7.3	28.8	63.0
LiYYTP0375	3 x 2	0.75	8.6	43.2	87.0
LiYYTP0475	4 x 2	0.75	9.9	57.6	118.0
LiyyTP0575	5 x 2	0.75	10.7	72.0	140.0
LiYYTP0675	6 x 2	0.75	11.1	86.4	164.0
LiyyTP0775	7 x 2	0.75	11.4	100.8	173.0
LiYYTP0875	8 x 2	0.75	12.7	115.2	207.0
LiyyTP1075	10 x 2	0.75	14.0	144.0	251.0
LiyyTP1275	10 x 2	0.75	15.9	172.8	309.0
LiyyTP1475	14 x 2	0.75	16.8	201.6	351.0

Zi@n communication



LiYCY TP Control Cable-Data Cable



Application:

To be installed in dry and humid rooms and used as a termination and connection cable in the control, measuring and signal technology.

Cable Standards:

DIN VDE 0812

Flame Retardant according to: IEC/EN 60332-1-2

Product Description:

Conductor	Bare copper strands with reference to VDE 0812
Insulation	PVC, TI2 acc. to EN 50363-3, VDE 0207-363-3
Colour code	With reference to DIN 47100
Stranding	Cores twisted to pairs, pairs twisted in layers
Wrapping	PETP foil
Sheath material	PVC, TM2 acc. to EN 50363-4-1, VDE 0207-363-4-1
Sheath colour	Grey (RAL 7032)

Characteristics:

Peak operating voltage	$< 0.25 \text{ mm}^2 = \text{max. } 350 \text{ V}$
	$\geq 0.25 \text{ mm}^2 = \text{max. } 500 \text{ V}$
Testing voltage	core/core 1500 V
Min. bending radius	
fixed laying:	5 x d
flexible application:	10 x d
Temperature range	
fixed laying:	-30/+70 °C
flexible application:	-5/+70 °C
Fire performance	flame retardant and self-extinguishing acc. to IEC 60332-1-2, VDE 0482-332-1-2

Core Identification:

Pair 1: White Pair 2: Green Pair 3: Grey Pair 4: Blue Pair 5: Black Pair 6: Grey/Pink Pair 7: White/Green Pair 8: White/Serey Pair 9: White/Grey Pair 10: White/Crey Pair 10: White/Finely				
Pair 3: Grey Pair 4: Blue Pair 5: Black Pair 6: Grey/Pink Pair 7: White/Green Pair 8: White/Yellow Pair 9: White/Grey Pink Pink Red Pink R	Pair 1:	White	Brown	
Pair 4: Blue Red Pair 5: Black Violet Pair 6: Grey/Pink Red/Blue Pair 7: White/Green Brown/Green Pair 8: White/Yellow Yellow/Brown Pair 9: White/Grey Grey/Brown	Pair 2:	Green	Yellow	
Pair 5: Black Pair 6: Grey/Pink Pair 7: White/Green Pair 8: White/Yellow Pair 9: White/Grey Pair 9: White/Grey Pair 9: White/Grey Pair 9: White/Grey	Pair 3:	Grey	Pink	
Pair 6: Grey/Pink Pair 7: White/Green Pair 8: White/Yellow Pair 9: White/Grey Red/Blue Brown/Green Yellow/Brown Grey/Brown	Pair 4:	Blue	Red	
Pair 7: White/Green Pair 8: White/Yellow Pair 9: White/Grey Brown/Green Yellow/Brown Grey/Brown	Pair 5:	Black	Violet	
Pair 8: White/Yellow Yellow/Brown Pair 9: White/Grey Grey/Brown	Pair 6:	Grey/Pink	Red/Blue	
Pair 9: White/Grey Grey/Brown	Pair 7:	White/Green	Brown/Green	
, ,	Pair 8:	White/Yellow	Yellow/Brown	
Pair 10. White/Pink	Pair 9:	White/Grey	Grey/Brown	
rair 10: white/rink	Pair 10:	White/Pink	Pink/Brown	





Zion Code	No. Of Cores	Cross Section	Outer-ø ± 5% mm	Copper Figure kg/km	Cable Weight ≈ kg/km
LiYCY0214	2 x 2	0.14	5.2	19.1	34.0
LiYCY0314	3 x 2	0.14	5.7	23.4	41.0
LiYCY0414	4 x 2	0.14	6.5	27.8	53.0
LiYCY0514	5 x 2	0.14	7.0	31.9	60.0
LiYCY0614	6 x 2	0.14	7.2	36.2	68.0
LiYCY0814	8 x 2	0.14	7.8	43.4	80.0
LiYCY1014	10 x 2	0.14	8.9	50.6	100.0
LiYCY1214	12 x 2	0.14	9.7	58.2	111.0
LiYCY1614	16 x 2	0.14	10.5	71.4	136.0
LiYCY0234	2 x 2	0.34	6.8	31.5	57.0
LiYCY0334	3 x 2	0.34	7.4	39.7	72.0
LiYCY0434	4 x 2	0.34	8.8	49.8	99.0
LiYCY0534	5 x 2	0.34	9.5	58.5	116.0
LiYCY0634	6 x 2	0.34	9.7	65.1	128.0
LiYCY0834	8 x 2	0.34	10.6	80.7	144.0
LiYCY1234	12 x 2	0.34	13.4	133.1	225.0
LiYCY1634	16 x 2	0.34	14.6	165.0	280.0
LiYCY0250	2 x 2	0.50	7.2	39.3	66.0
LiYCY0350	3 x 2	0.50	7.9	50.1	84.0
LiYCY0650	6 x 2	0.50	10.4	86.0	146.0
LiYCY0850	8 x 2	0.50	10.9	111.5	166.0
LiYCY1050	10 x 2	0.50	13.2	146.5	229.0
LiYCY1250	12 x 2	0.50	14.4	175.7	268
LiYCY1650	16 x 2	0.50	16.3	241.3	368.0
LiYCY0275	2 x 2	0.75	8.5	52.4	92.0
LiYCY0375	3 x 2	0.75	9.4	69.4	112.0
LiYCY0675	6 x 2	0.75	12.5	136.5	218.0
LiYCY1275	12 x 2	0.75	17.1	261.2	385.0
LiYCY1675	16 x 2	0.75	18.6	329.9	482.0





YY PVC Control Cable















Application:

YY control cable for instrumentation and control equipment, for tooling machinery production lines, and in flexible applications for free movement without tensile load. Suitable in dry, ambient and wet rooms. These indoor cables are not used for external or underground installation.

Cable Standards:

VDE 0207-363-3, VDE 819-102 (TM54)

Flame Retardant according to IEC/EN 60332-1-2

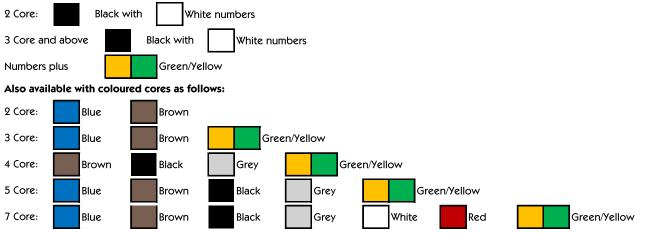
Product Description:

Conductor	Class 5 flexible plain copper
Insulation	PVC, TI2 acc. to EN 50363-3, VDE 0207-363-3
Sheath material	PVC, TM54 acc. to VDE 819-102(TM54)

Characteristics:

Voltage Rating Uo/U	300/500V
Temperature Rating	Fixed: -40°C to +80°C
remperature kating	Flexed: -5°C to +70°C
Minimum Ponding Padius	Fixed: 4 x overall diameter
Minimum Bending Radius	Flexed: 12.5 x overall diameter

Core Identification:



Should not be installed at temperatures below -5 $^{\circ}\mathrm{C}$



Zion Code	Conductor Size (mm²)	Stranding (mm)	No. Of Cores	Weight (kg/km)	Outside Diameter (mm)	Gland Size (mm)
YY0275V	0.75	24/0.20	2	46.0	5.6	20/16
УУ0375	0.75	24/0.20	3	52.0	5.7	20/16
YY0475V	0.75	24/0.20	4	64.0	6.2	20/16
YY0575V	0.75	24/0.20	5	77.0	7.0	20/16
YY0775V	0.75	24/0.20	7	95.0	7.3	20/16
YY1275V	0.75	24/0.20	12	155.0	9.5	20\$
YY2575V	0.75	24/0.20	25	305.0	13.2	20.0
YY3475V	0.75	24/0.20	34	460.0	16.7	25.0
YY5075V	0.75	24/0.20	50	578.0	18.4	25.0
YY6575V	0.75	24/0.20	65	850.0	23.5	32.0
YY021V	1	32/0.20	2	55.0	6.0	20/16
YY031V	1	32/0.20	3	66.0	6.1	20/16
YY041V	1	32/0.20	4	82.0	6.7	20/16
YY051V	1	32/0.20	5	93.0	7.5	20/16
YY071V	1	32/0.20	7	121.0	8.1	20\$
YY121V	1	32/0.20	12	200.0	11.0	208
УУ181V	1	32/0.20	18	318.0	12.7	20.0
УУ251V	1	32/0.20	25	415.0	15.5	25.0
YY341V	1	32/0.20	34	575.0	18.3	25.0
YY411V	1	32/0.20	41	665.0	19.0	25.0
YY501V	1	32/0.20	50	815.0	21.3	32.0
YY651V	1	32/0.20	65	1055.0	25.6	32.0
YY21/5V	1.5	30/0.25	2	69.0	6.6	20/16
YY31/5V	1.5	30/0.25	3	87.0	7.0	20/16
YY41/5V	1.5	30/0.25	4	110.0	7.6	20/16
YY51/5V	1.5	30/0.25	5	124.0	8.1	208
YY71/5V	1.5	30/0.25	7	176.0	9.2	205
YY81/5V	1.5	30/0.25	8	230.0	11.2	20.0
YY101/5V	1.5	30/0.25	10	265.0	12.4	20.0
YY121/5V	1.5	30/0.25	12	290.0	13.1	20.0
YY181/5V	1.5	30/0.25	18	424.0	14.8	25.0
YY251/5V	1.5	30/0.25	25	565.0	18.0	25.0
YY341/5V	1.5	30/0.25	34	775.0	21.0	32.0
YY501/5V	1.5	30/0.25	50	1095.0	24.3	32.0
YY651/5V	1.5	30/0.25	65	1390.0	28.8	40.0
YY22/5V	2.5	50/0.25	2	106.0	7.8	20/16
YY32/5V	2.5	50/0.25	3	126.0	8.1	20S
YY42/5V	2.5	50/0.25	4	159.0	8.9	20S
YY52/5V	2.5	50/0.25	5	178.0	9.7	20\$
YY72/5V	2.5	50/0.25	7	272.0	11.1	20\$
YY82/5V	2.5	50/0.25	8	350.0	13.5	20.0
YY122/5V	2.5	50/0.25	12	403.0	13.8	20.0
YY182/5V	2.5	50/0.25	18	597.0	17.5	25.0
YY252/5V	2.5	50/0.25	25	885.0	22.0	32.0
YY342/5V	2.5	50/0.25	34	1220.0	25.8	32.0





Current Carrying Capacity:

Nominal Cross Sectional Area (mm²)	Current Carry Capacity At 30 In Air Amps	Current Carry Capacity At 30°C In Conduit (amps)
0.75	13.00	9.0
1	14.50	11.5
1.5	18.50	15.0
2.5	25.00	20.0
4	34.00	27.0
6	43.00	34.0
10	60.00	46.0
16	80.00	62.0

Voltage Drop:

Nominal Cross Sectional Area (mm²)	Two Core Cable Dc Mv/a/m	Single Phase Two Core Cable Ac Mv/a/m	Three Phase 3 Or 4 Core Cable Ac Mv/a/m
1	44	44	38.0
1.5	29	29	25.0
2.5	18	18	15.0
4	11	11	9.5
6	7.3	7.3	6.4
10	4.4	4.4	3.8
16	2.8	2.8	2.4





YY LSZH Control Cable

















Application:

Low smoke halogen-free flexible connecting cable for instrumentation and control equipment for tooling machinery, production lines, and in flexible applications with free movement and no tensile load. Suitable for use in dry, ambient and wet rooms. These cables are not suitable for outdoor or underground installations.

Cable Standards:

VDE 0207-303-7, Flame Retardant according to IEC/EN 60332-1-2, IEC/EN 60332-3-24 Low Smoke Zero Halogen according to IEC/EN 60754-1/2, IEC/EN 61034-1/2

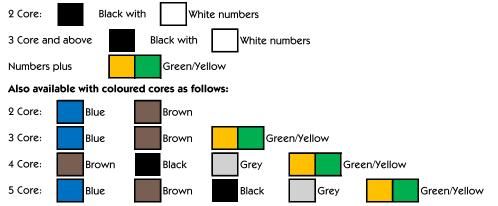
Product Description:

Conductor	Class 5 flexible plain copper
Insulation	LSZH (Low Smoke Zero Halogen)
Sheath material	LSZH (Low Smoke Zero Halogen)

Characteristics:

Voltage Rating Uo/U	300/500V
Tomporatura Pating	Fixed: -40°C to +80°C
Temperature Rating	Flexed: -15°C to +70°C
Minimum Panding Padius	Fixed: 6 x overall diameter
Minimum Bending Radius	Flexed: 15 x overall diameter

Core Identification:



Should not be installed at temperatures below -5 $^{\circ}\mathrm{C}$



Zion Code	Conductor Size (mm²)	Stranding (mm)	No. Of Cores	Weight (kg/km)	Outside Diameter (mm)	Gland Size (mm)
УУ02750	0.75	24/0.20	2	46.0	5.6	20/16
УУ03750	0.75	24/0.20	3	52.0	5.7	20/16
УУ04750	0.75	24/0.20	4	64.0	6.2	20/16
УУ05750	0.75	24/0.20	5	77.0	7.0	20/16
УУ07750	0.75	24/0.20	7	95.0	7.3	20/16
УУ12750	0.75	24/0.20	12	155.0	9.5	205
YY25750	0.75	24/0.20	25	305.0	13.2	20.0
УУ34/750	0.75	24/0.20	34	460.0	16.7	25.0
YY0210	1	32/0.20	2	55.0	6.0	20/16
УУ0310	1	32/0.20	3	66.0	6.1	20/16
УУ 0410	1	32/0.20	4	82.0	6.7	20/16
YY0510	1	32/0.20	5	93.0	7.5	20/16
YY021/50	1.5	30/0.25	2	69.0	6.6	20/16
УУ 031/50	1.5	30/0.25	3	87.0	7.0	20/16
УУ 041/50	1.5	30/0.25	4	110.0	7.6	20/16
YY051/50	1.5	30/0.25	5	124.0	8.1	20S
У У071/50	1.5	30/0.25	7	176.0	9.2	20\$
УУ121/50	1.5	30/0.25	12	290.0	13.1	20.0
УУ181/50	1.5	30/0.25	18	424.0	14.8	25.0
YY251/50	1.5	30/0.25	25	565.0	18.0	25.0
УУ341/50	1.5	30/0.25	34	775.0	21.0	32.0
УУ 022/50	2.5	50/0.25	2	106.0	7.8	20/16
YY032/50	2.5	50/0.25	3	126.0	8.1	20\$
YY042/50	2.5	50/0.25	4	159.0	8.9	20\$
YY052/50	2.5	50/0.25	5	178.0	9.7	20S
YY072/50	2.5	50/0.25	7	272.0	11.1	20.0
УУ0340	4	56/0.30	3	201.0	10.4	20S
УУ0440	4	56/0.30	4	283.0	10.7	20S
YY0540	4	56/0.30	5	293.0	12.4	20.0
YY0740	4	56/0.30	7	413.0	14.0	25.0
УУ0360	6	84/0.30	3	273.0	11.5	20.0
УУ0460	6	84/0.30	4	352.0	12.8	20.0
YY0560	6	84/0.30	5	415.0	14.6	25.0
УУ0760	6	84/0.30	7	537.0	15.2	25.0
УУ03100	10	80/0.40	3	466.0	15.3	25.0
УУО4100	10	80/0.40	4	631.0	16.5	25.0
УУ05100	10	80/0.40	5	720.0	18.6	25.0
УУОЗ160	16	126/0.4	3	697.0	18.4	25.0
УУО4160	16	126/0.4	4	767.0	19.9	32.0
УУО5160	16	126/0.40	5	1151.0	22.4	32.0
YY03250	25	196/0.40	3	930.0	21.5	32.0



Conductor Resistance:

Nominal Cross Sectional Area (mm²)	Maximum Diameter Of Wires In Conductor mm	Maximum Resistance Conductor At 20°C
0.75	12.0	26.00
1.00	15.0	19.50
1.50	18.0	13.30
2.50	23.0	7.98
4.00	34.0	4.95
6.00	44.0	3.30
10.00	61.0	1.91
16.00	82.0	1.21
25.00	108.0	0.78

Current Capacity:

Nominal Cross Sectional Area (mm²)	Current Carry Capacity At 30°C In Air Amps	Current Carry Capacity At 30°C In Conduit (amps)
0.75	13.0	9.00
1.00	14.5	11.50
1.50	18.5	15.00
2.50	25.0	20.00
4.00	34.0	27.00
6.00	43.0	34.00
10.00	60.0	46.00
16.00	80.0	62.00

Voltage Drop:

Nominal Cross Sectional Area (mm²)	Two Core Cable Dc Mv/a/m	Single Phase Two Core Cable Ac Mv/a/m	Three Phase 3 Or 4 Core Cable Ac Mv/a/m
1.00	44.0	44.0	38.0
1.50	29.0	29.0	25.0
2.50	18.0	18.0	15.0
4.00	11.0	11.0	9.5
6.00	7.3	7.3	6.4
10.00	4.4	4.4	3.8
16.00	2.8	2.8	2.4

Zi@ſ



CY PVC Control Cable

















CY Control Flexible cable is used in similar areas as YY flexible cable (such as assembly and production lines) where there is a requirement to avoid high frequency interference.

Cable Standards:

VDE 0207-363-3, VDE 819-102 (TM54)

Flame Retardant according to IEC/EN 60332-1-2

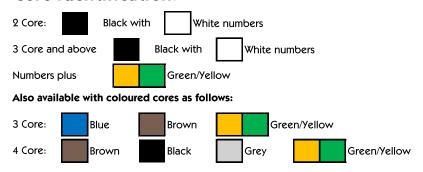
Product Description:

Conductor	Plain Annealed Flexible Copper
Insulation	PVC, TI2 acc. to EN 50363-3, VDE 0207-363-3
Screen	Tinned Copper Wire Braiding
Sheath material	PVC, TM54 acc. to VDE 819-102(TM54)

Characteristics:

Voltage Rating Uo/U	300/500V
Tomporatura Dating	Fixed: -40°C to +80°C
Temperature Rating	Flexed: -5°C to +70°C
Minimum Bending Radius	Fixed: 4 x overall diameter
	Flexed: 12.5 x overall diameter

Core Identification:



Should not be installed at temperatures below -5 $^{\circ}\mathrm{C}$



Zion Code	Conductor Size (mm²)	Stranding (mm)	No. Of Cores	Weight (kg/km)	Outside Diameter (mm)	Gland Size (mm)
CY0205v	0.5	16/0.20	2	41.0	5.0	20/16
CY0305v	0.5	16/0.20	3	50.0	5.2	20/16
CY0405v	0.5	16/0.20	4	66.0	6.2	20/16
CY0505v	0.5	16/0.20	5	79.0	7.0	20/16
CY0705v	0.5	16/0.20	7	102.0	7.2	20/16
CY02075v	0.75	24/0.20	2	43.0	5.5	20/16
CY03075v	0.75	24/0.20	3	52.0	5.8	20/16
CY04075v	0.75	24/0.20	4	68.0	6.5	20/16
CY05075v	0.75	24/0.20	5	80.0	7.1	20/16
CY07075v	0.75	24/0.20	7	103.0	7.6	20/16
CY12075v	0.75	24/0.20	12	161.0	9.9	20\$
CY18075v	0.75	24/0.20	18	238.0	11.7	20.0
CY25075v	0.75	24/0.20	25	316.0	13.9	20.0
CY0201v	1	32/0.20	2	53.0	6.3	20/16
CY0301v	1	32/0.20	3	64.0	6.4	20/16
CY0401v	1	32/0.20	4	84.0	7.2	20/16
CY0501v	1	32/0.20	5	100.0	7.8	20/16
CY0701v	1	32/0.20	7	125.0	8.5	20/16
CY1201v	1	32/0.20	12	209.0	11.3	20S
CY1801v	1	32/0.20	18	308.0	13.3	20.0
СУ2501v	1	32/0.20	25	420.0	16.2	25.0
CY3401v	1	32/0.20	34	650.0	19.5	25.0
CY0201/5v	1.5	30/0.25	2	61.0	6.5	20/16
CY0301/5v	1.5	30/0.25	3	78.0	6.9	20/16
CY0401/5v	1.5	30/0.25	4	104.0	7.7	20/16
CY0501/5v	1.5	30/0.25	5	128.0	8.6	20\$
CY0701/5v	1.5	30/0.25	7	159.0	9.2	20.0
CY1201/5v	1.5	30/0.25	12	281.0	12.7	25.0
CY1801/5v	1.5	30/0.25	18	396.0	14.7	25.0
CY2501/5v	1.5	30/0.25	25	534.0	17.5	25.0
CY3401/5v	1.5	30/0.25	34	720.0	19.9	32.0
CY4201/5v	1.5	30/0.25	42	1015.0	23.8	25.0
CY0202/5v	2.5	30/0.25	2	102.0	8.0	20/16
CY0302/5v	2.5	50/0.25	3	117.0	8.4	20/16
CY0402/5v	2.5	50/0.25	4	168.0	9.2	205
CY0502/5v	2.5	50/0.25	5	199.0	10.3	20\$
CY0702/5v	2.5	50/0.25	7	252.0	11.2	20\$
CY1202/5v	2.5	50/0.25	12	500.0	16.8	25.0
CY0204v	4	56/0.30	2	165.0	10.5	208
CY0304v	4	56/0.30	3	186.0	10.3	205
CY0404v	4	56/0.30	4	239.0	11.8	205
CY0504v	4	56/0.30	5	301.0	13.0	20\$
CY0406v	6	84/0.30	4	327.0	12.9	205
CY0506v	6	84/0.30	5	543.0	16.7	25.0
CY04010v	10	80/0.40	4	553.0	17.2	25.0
CY04016v	16	126/0.40	4	846.0	21.0	32.0
						•



Conductor Resistance:

Nominal Cross Sectional Area (mm²)	Maximum Diameter Of	Maximum Resistance Conductor At 20
Nominal Closs Sectional Area (min)	Wires In Conductor mm	Plain Wires Ohms/km
0.50	9.0	39.00
0.75	12.0	26.00
1.00	15.0	19.50
1.50	18.0	13.30
2.50	26.0	7.98
4.00	34.0	4.95
6.00	44.0	3.30
10.00	61.0	1.91
16.00	82.0	1.21

Current Capacity:

Nominal Cross Sectional Area (mm²)	Current Carry Capacity At 30 In Air Amps	Current Carry Capacity At 30 In Conduit (amps)
0.75	16.0	9.00
1.00	20.0	12.00
1.50	24.0	15.00
2.50	32.0	18.00
4.00	42.0	26.00
6.00	54.0	34.00
10.00	73.0	44.00
16.00	98.0	61.00

Voltage Drop:

Nominal Cross Sectional Area (mm²)	Two Core Cable Dc Mv/a/m	Single Phase Two Core Cable Ac Mv/a/m	Three Phase 3 Or 4 Core Cable Ac Mv/a/m
1.00	44.0	44.0	38.0
1.50	29.0	29.0	25.0
2.50	18.0	18.0	15.0
4.00	11.0	11.0	9.5
6.00	7.3	7.3	6.4
10.00	4.4	4.4	3.8
16.00	2.8	2.8	2.4

Zi@ſ



CY LSZH Control Cable



















Low smoke zero halogen CY flexible control cable is used in installations where a screen is required to prevent interference on data and signal transmissions. The flexible cable is also used on measuring as well as checking and control equipment in areas where there is risk to life from fire, smoke emissions and toxic fumes.

Cable Standards:

VDE 0207-303-7, Flame Retardant according to IEC/EN 60332-1-2, IEC/EN 60332-3-24 Low Smoke Zero Halogen according to IEC/EN 60754-1/2, IEC/EN 61034-1/2


Product Description:

Conductor	Plain Annealed Flexible Copper
Insulation	Low Smoke Zero Halogen (LSZH)
Screen	Tinned Copper Wire Braiding
Sheath material	Low Smoke Zero Halogen (LSZH)

Characteristics:

Voltage Rating Uo/U	300/500V
Tomporature Pating	Fixed: -40°C to +80°C
Temperature Rating	Flexed: -15°C to +70°C
Minimum Ronding Radius	Fixed: 6 x overall diameter
Minimum Bending Radius	Flexed: 15 x overall diameter

Core Identification:



Should not be installed at temperatures below -5 $^{\circ}$ C



Zion Code	Conductor Size (mm²)	Stranding (mm)	No. Of Cores	Weight (kg/km)	Outside Diameter (mm)	Gland Size (mm)
СУ02750	0.75	24/0.20	2	43.0	5.5	20/16
СУ03750	0.75	24/0.20	3	52.0	5.8	20/16
СУ04750	0.75	24/0.20	4	68.0	6.5	20/16
CY05750	0.75	24/0.20	5	80.0	7.1	20/16
СУ07750	0.75	24/0.2	7	103.0	7.6	20/16
CY02150	1.5	30/0.25	2	61.0	6.5	20/16
СУ03150	1.5	30/0.25	3	78.0	6.9	20/16
СУО4150	1.5	30/0.25	4	104.0	7.7	20/16
CY05150	1.5	30/0.25	5	128.0	8.6	20/16
СУ12150	1.5	30/0.25	12	281.0	12.7	25.0
CY18150	1.5	30/0.25	18	396.0	14.7	25.0
СУ25150	1.5	30/0.25	25	534.0	17.5	25.0
СУ34150	1.5	30/0.25	34	720.0	19.9	32.0
CY02250	2.5	50/0.25	2	102.0	8.0	20/16
СУ03250	2.5	50/0.25	3	117.0	8.4	20/16
CY04250	2.5	50/0.25	4	168.0	9.2	208
СУ0440	4	56/0.25	4	239.0	11.8	20S
СУ0460	6	84/0.30	4	327.0	12.9	20S
СУ0560	6	84/0.30	5	543.0	16.7	25.0
СУО4100	10	80/0.40	4	553.0	17.2	25.0
СУО4160	16	126/0.40	4	846.0	21.0	32.0

Conductor Resistance:

Nominal Cross Sectional Area (mm²)	Maximum Diameter Of	Maximum Resistance Conductor At 20°C
Nominal Cross Sectional Area (mm)	Wires In Conductor mm	Plain Wires Ohms/km
0.50	9.0	39.00
0.75	12.0	26.00
1.00	15.0	19.50
1.50	18.0	13.30
2.50	26.0	7.98
4.00	34.0	4.95
6.00	44.0	3.30
10.00	61.0	1.91
16.00	82.0	1.21

Zi@ſ



Current Capacity:

Nominal Cross Sectional Area (mm²)	Current Carry Capacity At 30°C In Air Amps	Current Carry Capacity At 30°C In Conduit (amps)
0.75	16.0	9.00
1.00	20.0	12.00
1.50	24.0	15.00
2.50	32.0	18.00
4.00	42.0	26.00
6.00	54.0	34.00
10.00	73.0	44.00
16.00	98.0	61.00

Voltage Drop:

Nominal Cross Sectional Area (mm²)	Two Core Cable Dc Mv/a/m	Single Phase Two Core Cable Ac Mv/a/m	Three Phase 3 Or 4 Core Cable Ac Mv/a/m
1.00	44.0	44.0	38.0
1.50	29.0	29.0	25.0
2.50	18.0	18.0	15.0
4.00	11.0	11.0	9.5
6.00	7.3	7.3	6.4
10.00	4.4	4.4	3.8
16.00	2.8	2.8	2.4

Zi@ſ



Type SY PVC Control Cable

















Application:

SY cables are used as an interconnecting cable between fixed and mobile equipment in conveyors, assembly lines, production lines and machine tool manufacture where the galvanised steel wire braid armour gives excellent mechanical protection. These cables are not UV resistant but can be used outdoors if adequately protected against direct sunlight in trunking etc.

Cable Standards:

VDE 0207-363-3, VDE 819-102 (TM54)

Flame Retardant according to IEC/EN 60332-1-2

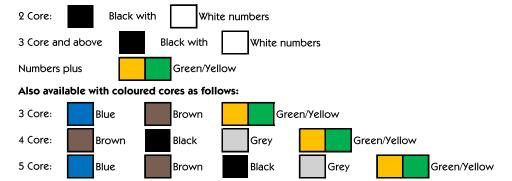
Product Description:

Conductor	Plain Annealed Stranded Copper
Insulation	PVC
Bedding	PVC
Armouring	Galvanised Steel Wire Braid
Sheath	Transparent PVC

Characteristics:

Voltage Rating Uo/U	300/500V
Tampayah wa Dating	Fixed: -40°C to +80°C
Temperature Rating	Flexed: -5°C to +70°C
Minimum Panding Padius	Fixed: 4 x overall diameter
Minimum Bending Radius	Flexed: 12.5 x overall diameter

Core Identification:



Should not be installed at temperatures below -5 $^{\circ}$ C





Zion Code	Conductor Size (mm ²)	Stranding (mm)	No. Of Cores	Weight (kg/km)	Outside Diameter (mm)	Gland Size (mm)
SY0275-v	0.75	24/0.20	2	78.0	7.1	20/16
SY0375-v	0.75	24/0.20	3	91.0	7.6	20/16
SY0475-v	0.75	24/0.20	4	104.0	8.3	20/16
SY0575-v	0.75	24/0.20	5	121.0	8.9	20/16
SY0775-v	0.75	24/0.20	7	135.0	9.5	20/16
SY1275-v	0.75	24/0.20	12	214.0	11.9	20\$
SY1875-v	0.75	24/0.20	18	293.0	13.2	205
SY2575-v	0.75	24/0.20	25	418.0	13.7	20\$
SY3475-v	0.75	24/0.20	34	610.0	19.0	20.0
SY021-v	1.00	32/0.20	2	85.0	7.7	20/16
SY031-v	1.00	32/0.20	3	95.0	8.2	20/16
SY041-v	1.00	32/0.20	4	120.0	9.0	20/16
SY051-v	1.00	32/0.20	5	123.0	9.2	20/16
SY071-v	1.00	32/0.20	7	171.0	10.1	20/16
SY121-v	1.00	32/0.20	12	276.0	12.9	20\$
SY181-v	1.00	32/0.20	18	382.0	15.0	20.0
SY251-v	1.00	32/0.20	25	437.0	17.9	20.0
SY341-v	1.00	32/0.20	34	556.0	20.0	20.0
SY501-v	1.00	32/0.20	50	955.0	23.7	25.0
SY021/5-v	1.50	30/0.25	2	100.0	8.2	20/16
SY031/5-v	1.50	30/0.25	3	143.0	8.6	20/16
SY041/5-v	1.50	30/0.25	4	170.0	9.3	20/16
SY051/5-v	1.50	30/0.25	5	173.0	10/.00	20/16
SY071/5-v	1.50	30/0.25	7	198.0	10.7	20/16
SY121/5-v	1.50	30/0.25	12	341.0	13.8	20\$
SY181/5-v	1.50	30/0.25	18	490.0	16.4	20.0
SY251/5-v	1.50	30/0.25	25	606.0	19.2	20.0
SY341/5-v	1.50	30/0.25	34	835.0	21.6	25.0
SY501/5-v	1.50	30/0.25	50	1046.0	23.8	25.0
SY022/5-v	2.50	50/0.25	2	177.0	9.8	20/16
SY032/5-v	2.50	50/0.25	3	190.0	9.9	20/16
SY042/5-v	2.50	50/0.25	4	240.0	10.8	20/16
SY052/5-v	2.50	50/0.25	5	247.0	11.5	20\$
SY072/5-v	2.50	50/0.25	7	327.0	13.0	20\$
SY122/5-v	2.50	50/0.25	12	502.0	16.9	20.0
SY182/5-v	2.50	50/0.25	18	740.0	19.8	20.0
SY252/5-v	2.50	50/0.25	25	1065.0	23.2	25.0
SY342/5-v	2.50	50/0.25	34	1126.0	24.3	25.0
SY034-v	4.00	56/0.30	3	323.0	12.2	20\$
SY044-v	4.00	56/0.30	4	354.0	13.4	20\$
SY054-v	4.00	56/0.30	5	392.0	15.0	20.0
SY074-v	4.00	56/0.30	7	486.0	16.0	20.0
SY036-v	6.00	84/0.30	3	343.0	13.4	20\$
SY046-v	6.00	84/0.30	4	458.0	14.6	20\$
SY056-v	6.00	84/0.30	5	572.0	16.7	20.0
SY076-v	6.00	84/0.30	7	640.0	18.0	20.0
SY0310-v	10.00	80/0.40	3	563.0	17.3	20.0
SY0410-v	10.00	80/0.40	4	776.0	19.1	20.0
	10.00	55/5.70	-	, , 5.0	1711	20.0





Zion Code	Conductor Size (mm²)	Stranding (mm)	No. Of Cores	Weight (kg/km)	Outside Diameter (mm)	Gland Size (mm)
SY0316-v	16.00	126/0.40	3	813.0	20.5	25.0
SY0416-v	16.00	126/0.40	4	900.0	22.4	25.0
SY0516-v	16.00	126/0.40	5	1258.0	25.2	25.0
SY0425-v	25.00	196/0.40	4	1597.0	28.2	32.0
SY0525-v	25.00	196/0.40	5	2007.0	31.2	40.0
SY0435-v	35.00	276/0.40	4	2046.0	31.3	40.0
SY0535-v	35.00	276/0.40	5	2524.0	34.3	40.0
SY0450-v	50.00	396/0.40	4	2888.0	37.0	40.0
SY0470-v	70.00	356/0.50	4	4015.0	41.2	50S
SY0495-v	95.00	485/0.50	4	5176.0	47.8	50.0

Conductor Resistance:

Nominal Cross Sectional Area (mm²)	Maximum Diameter Of Wires In Conductor mm	Maximum Resistance Conductor At 20°C
0.75	12.0	26.00
1.00	15.0	19.50
1.50	18.0	13.30
2.50	26.0	7.98
4.00	34.0	4.95
6.00	44.0	3.30
10.00	61.0	1.91
16.00	82.0	1.21

Current Carrying Capacity:

Nominal Cross Sectional Area (mm²)	Current Carry Capacity At 30 In Air Amps	Current Carry Capacity At 30°C In Conduit (amps)
0.75	13.00	9.0
1	14.50	11.5
1.5	18.50	15.0
2.5	25.00	20.0
4	34.00	27.0
6	43.00	34.0
10	60.00	46.0
16	80.00	62.0

Voltage Drop:

Nominal Cross Sectional Area (mm²)	Two Core Cable Dc Mv/a/m	Single Phase Two Core Cable Ac Mv/a/m	Three Phase 3 Or 4 Core Cable Ac Mv/a/m
1	44	44	38.0
1.5	29	29	25.0
2.5	18	18	15.0
4	11	11	9.5
6	7.3	7.3	6.4
10	4.4	4.4	3.8
16	2.8	2.8	2.4

Zj@N



Type SY LSZH Control Cable

















Application:

SY control cable is used as a control cable in areas requiring light mechanical protection and areas where there is risk to life from fire, smoke emissions and toxic fumes. The cables are designed to be used as a connecting cable for measuring, control and regulation equipment for assembly, production lines and conveyor systems.

Cable Standards:

VDE 0207-303-7, Flame Retardant according to IEC/EN 60332-1-2, IEC/EN 60332-3-24 Low Smoke Zero Halogen according to IEC/EN 60754-1/2,


Product Description:

Conductor	Plain Annealed Stranded Copper
Insulation	LSZH insulated
Armouring	Galvanised Steel Wire Braid
Sheath	LSZH insulated

Characteristics:

Voltage Rating Uo/U	300/500V
Tomporatura Bating	Fixed: -40°C to +80°C
Temperature Rating	Flexed: -15°C to +70°C
Minimum Panding Padius	Fixed: 6 x overall diameter
Minimum Bending Radius	Flexed: 15 x overall diameter

Core Identification:





Zion Code	Conductor Size (mm ²)	Stranding (mm)	No. Of Cores	Weight (kg/km)	Outside Diameter (mm)	Gland Size (mm)
SY0315-0	1.50	30/0.25	3	143.0	8.6	20/16
SY0415-0	1.50	30/0.25	4	170.0	9.3	20/16
SY0325-0	2.50	50/0.25	3	190.0	9.9	20/16
SY0425-0	2.50	50/0.25	4	240.0	10.8	20/16
SY0525-0	2.50	50/0.25	5	247.0	11.5	20S
SY034-0	4.00	56/0.3	3	323.0	12.2	20S
SY044-0	4.00	56/0.30	4	354.0	13.4	20S
SY054-0	4.00	56/0.30	5	392.0	15.0	20.0
SY036-0	6.00	84/0.30	3	343.0	13.4	20S
SY046-0	6.00	84/0.30	4	458.0	14.6	20.0
SY056-0	6.00	847/0.30	5	572.0	16.7	20.0

Conductor Resistance:

Nominal Cross Sectional Area (mm²)	Maximum Diameter Of Wires In Conductor mm	Maximum Resistance Conductor At 20°C
0.75	12.0	26.00
1.00	15.0	19.50
1.50	18.0	13.30
2.50	26.0	7.98
4.00	34.0	4.95
6.00	44.0	3.30

Current Carrying Capacity:

Nominal Cross Sectional Area (mm²)	Current Carry Capacity At 30°C In Air Amps	Current Carry Capacity At 30°C In Conduit (amps)
0.75	16.00	9.0
1	20.00	12.0
1.5	24.00	15.0
2.5	32.00	18.0
4	42.00	26.0
6	54.00	34.0

Voltage Drop:

Nominal Cross Sectional Area (mm²)	Two Core Cable Dc Mv/a/m	Single Phase Two Core Cable Ac Mv/a/m	Three Phase 3 Or 4 Core Cable Ac Mv/a/m
1	44	44	38.0
1.5	29	29	25.0
2.5	18	18	15.0
4	11	11	9.5
6	7.3	7.3	6.4

Zj@∩



www.zion-communication.com SIGNAL TO THE WORLD!





■ China - Head office

Email: info@hello-signal.com info@zion-communication.com

Mobile/WhatsAPP: 0086 15715730101

ADD: Zion Industrial Park, Huaqiao Road, Jincheng, Lin'an, Zhejiang, China